





 Chiseled Steps
 72

 Coping
 76

 Slate Landscape Tiles
 28-29



outdoor living

NECESSORIES OUTDOOR LIVING KITS	82-83
- Colonial and Compact Fireplace Kit	86
- Contemporary Gas Fireplace Kit	85
- Dining/Pub Table, Compact Bar Kits	
- Fire Rings and Fire Pit Kits	88-89
- Grand Fireplace Kit	84
- Grand Island Bar Series Kits	90-91
- Pillars and Seat Walls	105
- Victorian Fireplace Kit	87
- Waterfall Kits	104
- Wood-fired Outdoor Oven	92
NECESSORIES KITCHEN CABINET KITS	98-99

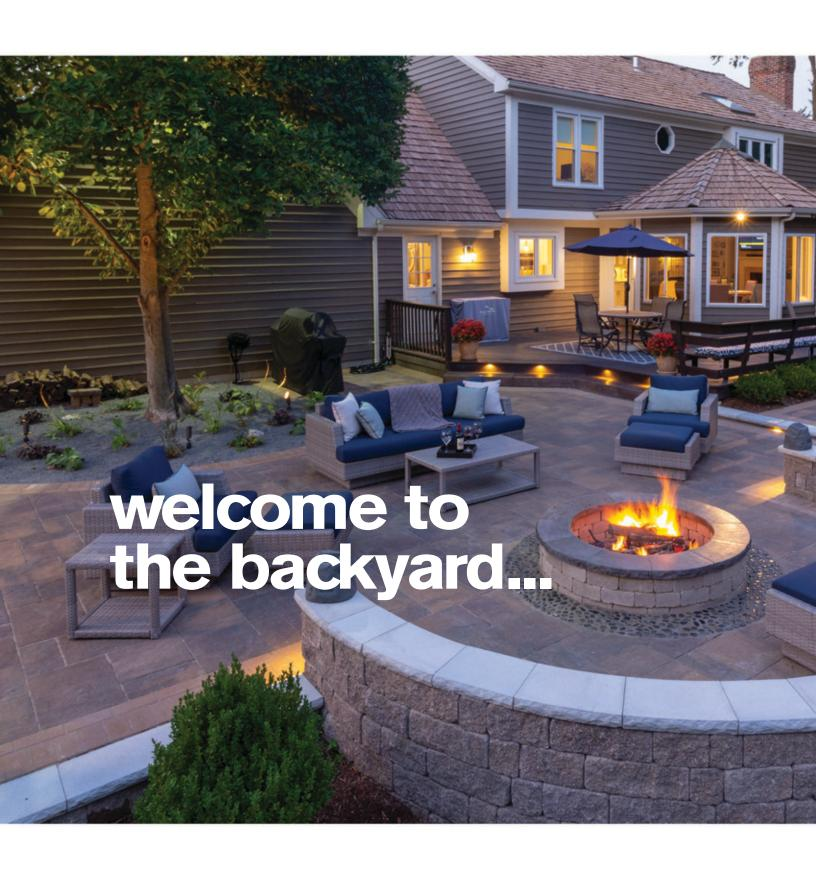
- Island and Refrigerator Kits102-103 - Prep Center, Corner Kits106

accessories

Bullnose and Wet Cast Coping	76-77
Chiseled Caps and Tops	74-75
Edgers	80-81
Mini Cap	71
Rosetta Steps	68
Stepping Stones	78-79
Universal Caps	63, 69, 70
Steps (Big, Chiseled, Grand, Barn Plank, Travertine)	72-73
Wet Cast Fire Pit Kits	54-55

Please note: Our products are made from solid color concrete for lasting appearance and Please note: Our products are made from solid color concrete for lasting appearance a durability. Photographs contained herein are for representation only. Refer to actual product samples when making color selection. Product dimensions given are nominal. See 2019 Hardscapes Product Guide for pallet configurations, product specifications, patterns, detailed descriptions, warranties and color definitions.

The information presented here has been prepared for the benefit of customers interested in Rochester Concrete Products, it was reviewed carefully prior to publication. Rochester Concrete Products, it was reviewed carefully prior to publication. Rochester Concrete Products assumes no liability for its accuracy or completeness. Final determination of the suitability of any information or material for the use contemplated, or for its manner of use, is the sole responsibility of the user. Not all products available in all areas.





...and welcome to Rochester Concrete Products. We are the preferred manufacturer and distributor of distinctive hardscape materials and supplies.

Since 1914, Rochester Concrete Products[™] and its sister companies have been refining the art and science of interlocking concrete products. Rochester Concrete Products is recognized throughout North America for creating landscape products rich in texture, full of character and manufactured with the highest quality at an affordable price. For these reasons, Rochester Concrete Products is the professional's first choice.

There are many landscape materials in the marketplace to choose from, and only Rochester Concrete Products delivers the peace of mind you can trust.

Our products are rare because they combine beauty, durability and affordability. Rochester Concrete Products manufactures and distributes world leading brands: Necessories Outdoor Living Kits, Silver Creek Stoneworks, Rockwood Retaining Walls, Interlock Concrete Products, Rosetta Wall Systems, Keystone Retaining Wall Systems, Recon Retaining Walls and Alliance Gator polymeric sands, sealers and cleaners and many more landscape accessories and components.

Whether you're looking for an outdoor space complete with fireplace and dining table or a retaining wall to expand and support a backyard, this comprehensive catalog is a design gallery. There aren't enough pages to tell our entire story, so we invite you to visit www.rochestercp.com or scan the QR code to view more inspirational and award winning landscapes.





The endless combinations of products available can make the selection process challenging. To simplify the task, follow these four design considerations when choosing materials for your backyard design.

- **1. Style –** Style includes the shape, size and surface detail of a paver, slab, tile or wall. Choose a style that best suits the application and complements your surrounding architecture and expresses your personal flair.
- 2. Color Whether you prefer a solid color, a blend or a combination of styles, shapes and colors, find one that complements or contrasts your roofing, siding or stonework. Also consider what furniture and decor, plantings and sealers will do to create the colors you'll always appreciate.
- **3. Pattern –** Start by finding examples of landscapes and patterns you like, and share them with your landscape professional. An experienced pro can help you with your design process, budget, product selection, construction and maintenence.
- **4. Detail -** Nothing completes a hardscape area like adding beautiful accents of inlays, caps/tops and borders. Use combinations of contrasting styles, color or patterning to create lasting flair for your outdoor living space.

Before planning your landscape project, check with your local zoning commission for building restrictions and required construction permits. Always call 811 before you dig.



Use this simple guide to help you and your landscape professional create an attractive and comfortable landscape you will enjoy everyday.

The real benefits of landscaping

Curb appeal – it's the best way to make a good first impression. Most homeowners agree, spending over \$45 billion on professional lawn and landscape services annually. Gardening has become America's #1 pastime, with over 80% of all households participating.

What does this mean to you?

A well designed landscape does more than bring increased value to your home, it brings energy savings as well. More importantly, quality landscaping brings you endless days of enjoyment.

So follow the number one trend in the country and bring the indoors out by adding a raised patio, fire pit or an outdoor kitchen. Regardless of what you do, the enjoyment of the outdoors will reduce your stress and add real value to your home.

Just follow these five simple planning steps:

- 1) Do your homework
- 2) Make a list
- 3) Make a budget
- 4) Sketch your design
- 5) Hire a qualified landscape contractor

1) Do your homework

Visit our website, Facebook or Instagram pages to see backyard patio plans, photos, ideas and MORE! The more ides you have of hardscape materials, plants, accents and furniture – the better

2) Make a list

Make a list of things you like and dislike. If mowing the lawn or weeding a flower garden isn't for you, make note of it. Do you prefer rocks vs. mulch? Do you love flowers, but dread replanting every year? Highlight your interests below and share them with your landscape pro.

	Like	Dislike	Maybe
Modern			
Natural			
Relaxation / Quiet			
Maintenance-free			
Entertaining / Active			
Matches Homes Architecture			
Open and Spacious			
Privacy and Shade			
Eco-friendly / Energy Saving			
Outdoor Kitchen			
Outdoor Living Room			
Accent Lighting			
Fire Pit			
Fireplace			
Flower Garden			
Water Feature / Pond			
Paver Patio			
Walkways			
Sound System			

3) Make a budget

When budgeting, plan to invest about 7-10% of your home's value. A more elaborate backyard sanctuary may require 15 to 20%. Much of what you will spend depends on how long you plan to stay in your home. If you plan to stay for more than ten years, 15 to 20% will give you the enjoyment you desire for years to come.

Homes Value \$	 х	_%
=	(Your landscapi	ng budget)

4) Sketch your design

Take out a pencil and paper and start at the beginning. Sketching will help you discover your likes and dislikes and make your landscaping process much easier.

5) Hire a qualified landscape contractor

If you're not quite the weekend warrior to tackle your own landscape construction, start talking to the professionals. Landscape pros are invaluable assets for their design expertise, product knowledge and construction methods.

When it's time to choose products, be sure you ask your landscaping professional

There are countless pavers, slabs and landscape tiles to choose from, the same goes for retaining wall blocks. Knowing what products are best suited for a particular landscape application is crucial. For example, pavers designed for heavy vehicle traffic are not good choices for small patios or walkways. And with retaining walls, a heavy-duty wall system probably isn't the right product for use as a small garden wall.

There's no better way to select material than to see and touch the real thing

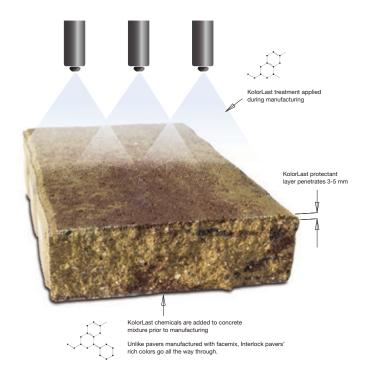
Visit a Rochester Concrete Products distributor/dealer to touch and see actual samples in the colors you like. If you can't visit a dealer showroom where outdoor living products are displayed, ask your landscape contractor to get samples gathered for your consideration. Always refer to actual product samples when making color selection.



Our products have to live up to the damaging effects of time, Mother Nature and decades of use and abuse.

KolorLast is serious protection

Concrete treated with KolorLast is highly resistant to the harmful effects of salt, chemical and acid rain exposure. Another KolorLast benefit is it's much easier to remove liquid/food spills and rust marks-minimizing or preventing stains altogether.



What is KolorLast?

The KolorLast manufacturing process is a simple chemical reaction between two compounds. First, a special mixture of cement, aggregates, water and a proprietary chemical additive are mixed into drymix concrete that is pressed into molds with extreme heat and pressure. Second, as pavers are demolded, a proprietary waterbased solution is sprayed on the surface where a chemical/molecular reaction creates the KolorLast protective layer. This new protective compound penetrates into the surface of the paver - three to five millimeters deep. It can only be removed with heavy abrasion/wear.

KolorLast Protected pavers:

- Resist color fading indefinity
- · Resist effects of salt and acid rain
- · Makes removing stains easier







Watch the acid test video


34% hydrochloric acid is poured on an untreated paver, and two KolorLast treated pavers-one six months old, the other four years old. After 30 seconds, the acid had little effect on the KolorLast treated pavers, while the untreated sample is visibly damaged. www.rochestercp.com/KolorLast

KolorLast protected pavers are available only at Rochester Concrete Products.































Complete warranty at: www.rochestercp.com






































The buy more, get more rebate offer from Rochester Concrete Products.

The more hardscapes* you buy, the more \$ you earn.

- Earn 15¢ per sq. ft. on select pavers.
- Earn 35¢ per sq. ft. on select retaining walls.

The **BUY MORE, GET MORE HARDSCAPES REBATE OFFER** begins April 1, 2019 and ends October 31, 2019.
Offer valid in the USA only. Please allow 6-8 weeks for processing.

*Rebate available only to residential property owners with projects using Minnetonka, Mezzano, Barrington, Serano and Lamont pavers, Vintage 6, Riverland and Lakeland retaining wall blocks. Visit: **www.rochestercp.com/rebate** for rebate submissions and full terms and conditions.






























barn plank landscape tiles






Mahogany with protectant brown/black



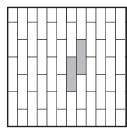


Pattern 1 S = 20.9% M = 31.6% L = 47.4%

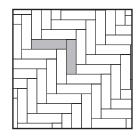


Pattern 2 S = 14.2% M = 21.5% L = 64.3%

Barn Plank tiles are manufactured with a surface applied protectant to help resist the harmful effects of time, Mother Nature, acid rain and stains.



Pattern 3 L = 100%



Pattern 4 L = 100%

- Deep splits, detailed grain top & sides
- For patios, paths, pool decks, caps and overlays
- Will never rot or warp
- Matching Step and Garden Wall block
- Matching Fire Pit Kit

Palletized separately:

- 15.5" W x 9.75" D x 2" H (S)
- 23.375" W x 9.75" D x 2" H (M)
- 35" W x 9.75" D x 2" H (L)

Refer to actual product samples when making color selection.



antique travertine landscape tiles





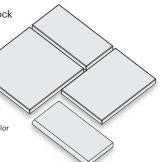
Natural

- Three sizes w/eighteen unique faces
- Natural travertine top and sides, honed surface, soft radius edges
- No spacers, easily gapped
- For patios, paths, pool decks, caps and overlays


Matching Step and Garden Wall blockMatching Fire Pit Kit

- Palletized separately:
 12" W x 24" D x 2" H
- 18" W x 24" D x 2" H
- 24" W x 24" D x 2" H
- 12" W x 24" D x 2" H (coping)


Refer to actual product samples when making color selection.



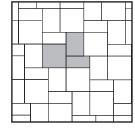




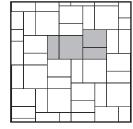
Pattern 1 24 x 12" = 22.26% 24 x 18" = 33.33% 24 x 24" = 44.4%



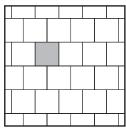
Pattern 2 24 x 24" = 100%




Pattern 3 24 x 12" = 22.26% 24 x 18" = 33.33% 24 x 24" = 44.4%



Pattern 4 24 x 12" = 36.2% 24 x 18" = 27.3% 24 x 24" = 36.5%



Pattern 5 24 x 24" = 100%



slate landscape tiles



Bluestone charcoal/light charcoal



Cream white/sandstone



Fond du Lac gray/charcoal/sandstone




Western Buff sandstone/brown



- Pattern 1 12 x 12" = 14% 24 x 12" = 29% 24 x 24" = 57%

Pattern 2 12 x 12" = 14% 24 x 12" = 29% 24 x 24" = 57%

Pattern 3 12 x 12" = 7.69% 24 x 12" = 15.39% 24 x 24" = 30.77% 24 x 36" = 46.15%




Pattern 4 12 x 12" = 11.1% 24 x 12" = 11.1% 24 x 24" = 44.4% 24 x 36" = 33.3%

- Detailed slate top, chiseled sides
- No spacers, easily gapped
- Lays quickly, patterned or random
- For paths, patios, pools, caps and overlays
- Unique 24" x 36" XL slab
- Matching coping

- Palletized separately: 12" W x 12" D x 1.5" H
- 12" W x 24" D x 1.5" H
- 24" W x 24" D x 1.5" H
- 36" W x 24" D x 1.5" H (XL)
- 14" W x 14" D x 1.5" H (coping)

Refer to actual product samples when making color selection.



broadmour plank







Cascade gray/charcoal




Natural gray




Onyx with KolorLast



Running Bond



Parquet



Herringbone

- Smooth top, squared face
 Small auto-spacer
 For patios, paths and pool decks
 High flow rate eco/permeable


One size: - 18" W x 3" D x 4" H


Refer to actual product samples when making color selection.color selection.











broadmour 6 and 10cm pavers



Beechwood with KolorLast brown/charcoal/buff



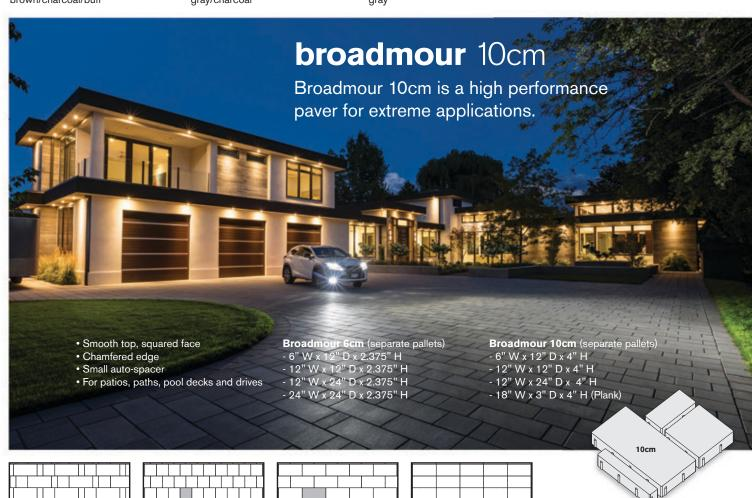
Cascade gray/charcoal




Natural gray




Onyx 6cm with KolorLast






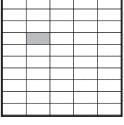
Pattern 1 Small = 14.3% Medium = 28.57% Large = 57.14%



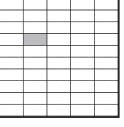
Pattern 2 Medium = 100%

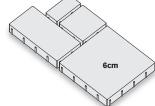


Pattern 3 Large = 100%



Pattern 4 Large = 100%








barrington paver/slab



Antique Brown brown/charcoal/desert buff



Beechwood w or w/o KolorLast brown/charcoal/buff



Bluestone w or w/o KolorLast gray/brown/charcoal



Cascade gray/black



Santa Fe w or w/o KolorLast gray/sandstone/brown



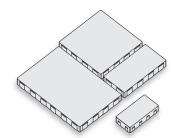
Brown*



Buff*



Onyx* with Kolorlast



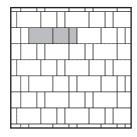
- Smooth top, squared face
- Chamfered/irregular edge
- · Small auto-spacer
- For patios, paths and pool decks

Three-piece, one-pallet system:

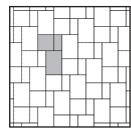
- 8" W x 16" D x 2.375" H (S)
- 16" W x 16" D x 2.375" H (M)
- 24" W x 16" D x 2.375" H (L)
- * Solid colors all on separate pallets:
- 6" W x 12" D x 2.375" H



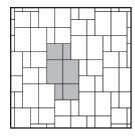
Colors shown with wet-look sealer. Refer to actual product samples when making color selection.



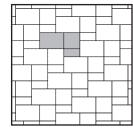
Pattern 1 S = 16.6% M = 33.33% L = 50.7%



Pattern 2 S = 16.6% M = 33.33% L = 50.7%



Pattern 3 S = 16.6% M = 33.33% L = 50.7%



Pattern 4 S = 16.6% M = 33.33% L = 50.7%





Antique Brown brown/charcoal/desert buff



Beechwood w or w/o KolorLast brown/charcoal/buff



Bluestone w or w/o KolorLast gray/brown/charcoal



Cascade gray/black



Santa Fe w or w/o KolorLast gray/sandstone/brown



Brown*

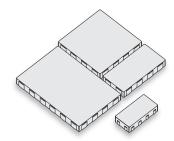


Buff*



Onyx* with Kolorlast

Colors shown with wet-look sealer. Refer to actual product samples when making color selection.



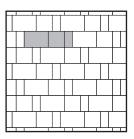
- Slate texture top, squared face
- Chamfered/irregular edge
- Small auto-spacer
- For patios, paths and pool decks

Three-piece, one-pallet system:

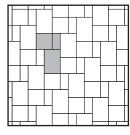
- 8" W x 16" D x 2.375" H (S)
- 16" W x 16" D x 2.375" H (M)
- 24" W x 16" D x 2.375" H (L)
- * Solid colors all on separate pallets:
- 6" W x 12" D x 2.375" H



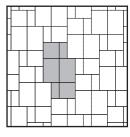
Colors shown with wet-look sealer. Refer to actual product samples when making color selection.




Pattern 1 S = 16.6% M = 33.33% L = 50.7%




Pattern 2 S = 16.6% M = 33.33% L = 50.7%



Pattern 3 S = 16.6% M = 33.33% L = 50.7%



Pattern 4 S = 16.6% M = 33.33% L = 50.7%







Antique Brown brown/charcoal/desert buff



Beechwood w or w/o KolorLast brown/charcoal/buff



Bluestone w or w/o KolorLast gray/brown/charcoal



Cascade gray/black



Santa Fe w or w/o KolorLast gray/sandstone/brown



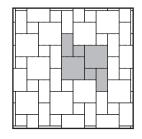
Brown*




Buff*



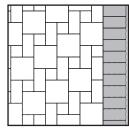
Onyx* with Kolorlast




Pattern 1 S = 14% M = 29% L = 57%



Pattern 2 S = 14% M = 29% L = 57%



Pattern 2 Solder Course Border

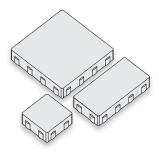


Pattern 2 Double Sailor Border



- Smooth top, contemporary style
- Chamfered, irregular edge
- Auto spacers, wider joint
- Lays quickly, patterned or random
- Suitable for vehicular applications
- Three-piece, one-pallet system:
- 6" W x 6" D x 2.375" H (S)
- 6" W x 12" D x 2.375" H (M)
- 12" W x 12" D x 2.375" H (L)
- * Solid colors all on separate pallets
- 6" W x 12" D x 2.375" H

Colors shown with wet-look sealer. Refer to actual product samples when making color selection.







Antique Brown brown/charcoal/desert buff



Beechwood w or w/o KolorLast brown/charcoal/buff



Bluestone w or w/o KolorLast gray/brown/charcoal



Cascade gray/black



Santa Fe w or w/o KolorLast gray/sandstone/brown



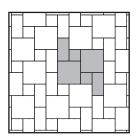
Brown*



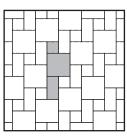
Buff*



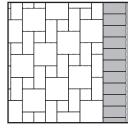
Onyx* with Kolorlast



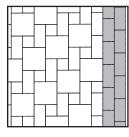
Pattern 1 S = 14% M = 29% L = 57%



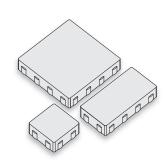
Pattern 2 S = 14% M = 29% L = 57%



Pattern 2 Solder Course Border




Pattern 2 Double Sailor Border



- Slate top, old worldly style
- Chamfered, irregular edge
- Auto spacers, wider joint
- Lays quickly, patterned or random
- Suitable for vehicular applications
- Three-piece, one-pallet system:
- 6" W x 6" D x 2.375" H (S)
- 6" W x 12" D x 2.375" H (M)
- 12" W x 12" D x 2.375" H (L)
- * Solid colors all on separate pallets
- 6" W x 12" D x 2.375" H

Colors shown with wet-look sealer. Refer to actual product samples when making color selection.





american brick paver



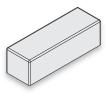




Brown with Kolorlast



Heritage Blend with Kolorlast



- Subtle textured surface, radius edges and corners
- No auto spacer, tight jointsIdeal for accents, banding, borders and edging

One size, multiple unique faces: - 2.5" W x 8" D x 2.375" H



Onyx with Kolorlast



Tuscan Red with Kolorlast



Colors shown with wet-look sealer. Refer to actual product samples when making color selection.








cobble stone paver



Beechwood brown/charcoal/buff




Moonlight Gray charcoal/natural



Onyx with KolorLast





lamont paver



Antique Brown brown/charcoal/desert buff



Beechwood brown/charcoal/buff



Santa Fe gray/sandstone/brown



Sierra Gray charcoal/desert buff






Desert Buff*




Onyx*




Pattern 1 4 x 8" = 20% 6 x 8" = 30% 10 x 8" = 50%


Brown*




Pattern 2 4 x 8" = 12% 6 x 8" = 19% 10 x 8" = 31% 12 x 8" = 38%



Pattern 3 Pattern 3 4 x 8" = 12% 6 x 8" = 19% 10 x 8" = 31% 12 x 8" = 38%



Pattern 4 6 x 8" = 45% 10 x 8" = 55%

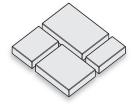


Pattern 5 4 x 8" = 29% 10 x 8" = 71%

- Tumbled/aged appearance
- Small auto-spacer
- For patios, paths and drives
- Matching circle kit


Four sizes on separate pallets:

- 4" W x 8" D x 2.375" H*
- 6" W x 8" D x 2.375" H*
- 10" W x 8" D x 2.375" H
- 12" W x 8" D x 2.375" H



*Also available in solid colors

Colors shown with wet-look sealer. Refer to actual product samples when making color selection.



flagstone paver



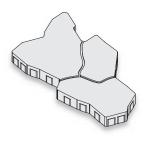
gray/sandstone/brown



Antique Brown brown/charcoal/desert buff



Sierra Gray charcoal/desert buff




- Narrow spacer/wide false joint Textured top, beveled edge

- Small auto-spacer
 For patios, paths and pool decks

One shape, six unique slate faces: - 2.375" H, 1.58 sq. ft. ea.

Colors shown with wet-look sealer. Refer to actual product samples when making color selection.









colonial paver



Antique Copper red/charcoal/buff



Beechwood brown/charcoal/buff



Carmel brown/buff



Moonlight Gray charcoal/natural











Brown*

Buff*


Onyx* with KolorLast




Pattern 1 Square = 25% Rectangle = 75%




Pattern 2 Half square = 13.37% 3/4 square = 19.75% Square = 26.75% Rectangle = 40.13%



Pattern 3 Half square = 14.81% Square = 29.63% Rectangle = 55.56%



Pattern 4 Half square = 14.55% Square = 36.36% Rectangle = 49.09%



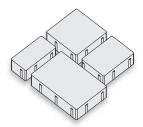
Pattern 5 Half square = 13.37% 3/4 square = 19.75% Square = 26.75% Rectangle = 40.13%

- Smooth/dimpled top, smoother edge
- Small auto-spacer
- For patios, paths, pool decks and drives
- Matching circle kit
- *Also available in Brown, Buff and Onyx Colors shown with wet-look sealer. Refer to actual product samples when making color selection.

Colonial 6cm, all on separate pallets


- 6.3" W x 3.15" D x 2.375" H (Half square)
- 6.3" W x 6.3" D x 2.375" H (Square)
- 6.3" W x 4.65" D x 2.375" H (3/4 square)*
- 6.3" W x 9.45" D x 2.375" H (Rectangle)*

Colonial 8cm, all on separate pallets - 6.3" W x 6.3" D x 3.125" H (Square)* - 6.3" W x 9.45" D x 3.125" H (Rectangle)*









holland pavers




Antique Copper red/charcoal/buff



Beechwood* brown/charcoal/buff



Carmel* brown/buff



Moonlight Gray charcoal/natural



Rosewood red/charcoal



Brown

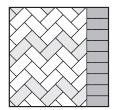



Buff





Onyx with KolorLast


Colors shown with wet-look sealer. Refer to actual product samples when making color selection.

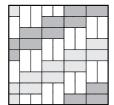










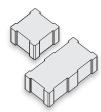




Holland (6cm)

- Larger than typical Hollands
- Smooth top, beveled edge
- · Small auto-spacer
- For patios, paths, pool decks and drives

One size, all colors shown: - 8.5" W x 4.25" D x 2.375" H

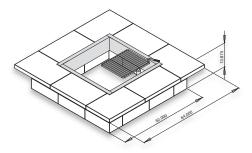


Holland-Eco (8cm)

- Wide auto-spacer; high flow rate eco/permeable
- Ideal for vehicular applications
- Machine layable
- * In Beechwood or Carmel

- Two sizes (configurable layers): 9.75" W x 4.875" D x 3.125" H
- 4.875" W x 4.875" D x 3.125" H

travertine garden wall



Travertine Fire Pit Kit

- Two block courses plus cap
- Four-piece heavy guage steel insert protects block
- Optional, removable swivel cooking grate

Travertine Step

- 48" W x 18" D x 5.75" H





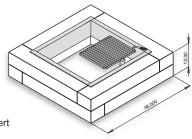
barn plank garden wall



- 48" W x 18" D x 5.75" H

Barn Plank Fire Pit Kit

- Four-piece heavy guage steel insert protects block
- Optional, removable swivel cooking grate













Buy More, Get More - 35¢/sq. ft. Rebate

vintage 6 retaining wall



Bluestone gray/brown/charcoal



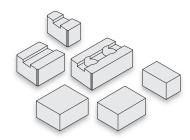
Beechwood brown/charcoal/buff



Santa Fe gray/sandstone/brown



Desert Buff



- Tumbled, aged appearance
- Vertical, freestanding or retaining walls
- Builds straight or 8' radius without cutting
- Cap with 4" Universal, 3" Universal, 13"
 Tumbled, Riverland or Chiseled cap

Three-piece system on one pallet:

- 6" W x 10" D x 6" H (small)
- 12" W x 10" D x 6" H (medium) 18" W x 10" D x 6" H (large)
- 12" W x 9" D x 6" H (pillar/corner block)
- 6" W x 10" D x 6" H (small end block)
- 12" W x 10" D x 6" H (large end block)

Refer to actual product samples when making color selection.







classic 8 chiseled face retaining wall

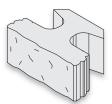


- The look of handcrafted stone
- Efficient to build, one-unit system Strong and versatile

- Matching base and corner blocksCap with 4" Universal or Chiseled Cap

One size, 0.5" setback: - 18" W x 12" D x 8" H

Refer to actual product samples when making color selection.





Bluestone gray/brown/charcoal



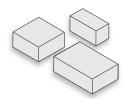
Gray



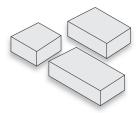
Santa Fe gray/sandstone/brown



- Extremely versatile systems build vertical, freestanding retaining walls and outdoor living features
- Cap with 3" or Chiseled Cap




- **Lakeland** (square units):
 Builds straight walls and 90° corners
- Available tumbled
- Available smooth (large only)
- 4" W x 8" D x 4" H (small) 8" W x 8" D x 4" H (medium) 12" W x 8" D x 4" H (large)



Riverland (angled units):

- Builds 8' radius walls without cutting
- Available tumbled or smooth
- 8" W x 8" D x 4" H (small)
- 12" W x 8" D x 4" H (medium) 16" W x 8" D x 4" H (large)





lakeland and riverland retaining walls



Beechwood brown/charcoal/buff



Bluestone gray/brown/charcoal



Desert sandstone/blush/brown




Onyx (avail. non-tumbled Lakeland all sizes)




Santa Fe gray/sandstone/brown









classic colonial 6 and 8 retaining walls



Bluestone gray/brown/charcoal



Sandstone/Brown



Santa Fe gray/sandstone/brown

- Multi-unit appearance, rustic face Efficient to build
- Strong and versatile
- Matching base, corner and half blocks
 Cap with 4" Universal, 3" Universal or Chiseled Cap
- 18" and 6/12" faces on separate pallets

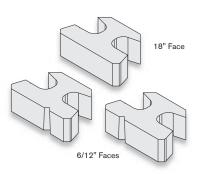
Refer to actual product samples when making color selection.

Classic Colonial 6

- 18" W x 12" D x 6" H
- 0.75" setback

Classic Colonial 8

- 18" W x 12" D x 8" H 1.0" setback
- Special order







classic 6 and 8 retaining walls







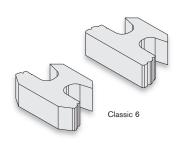
Brown

Bluestone gray/brown/charcoal

Charcoal



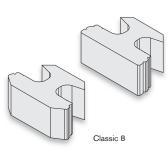




Gray

Sandstone/Brown





Sandstone

Santa Fe gray/sandstone/brown



- Straight or beveled face options Efficient to build, one-unit system
- Strong and versatile
- Matching base, corner and half blocks
 Cap with 4" Universal, 3" Universal or Chiseled Cap

Classic 6

- 18" W x 12" D x 6" H
- 0.75" setback
- Not available in Brown

Classic 8

- 18" W x 12" D x 8" H
- 1.0" setback
- Not available in Bluestone, Charcoal or Santa Fe

Refer to actual product samples when making color selection.

stonegate retaining wall




Beechwood brown/charcoal/buff



Bluestone gray/brown/charcoal



Santa Fe gray/sandstone/brown



- Tumbled, aged appearance
- Strong and versatile drystack/pin connection method
- Vertical or adjustable setback
- Cap with Lakeland or Chiseled Cap

Three-piece , one pallet system: - 6" W x 10" D x 6" H

- 12" W x 10" D x 6" H
- 16" W x 10" D x 6" H





Stonegate requires two shouldered pins per unit.



compac retaining wall

Refer to actual product samples when making color selection.







Brown Gray Sandstone



Featuring unrivaled aesthetic options, cost saving versatility and proven wall performance. Compac's lighter weight and shorter tail design make it easy to handle.

• Cap with 4" Universal or Chiseled Cap

Straight-split face only:

- 1.0" set back
- 18" W x 12" D x 8" H
- 18" W x 9" D x 8" H (Corner Block)



Compact requires two non-shoulder pins per unit.








Irregular Steps

- Six unique shapes in 5.5" or 7" rise 42" to 60" widths x 17" x 28" depths





rosetta retaining walls








Copper Canyon

Fond du Lac

Pacific Gray



Kodah Wall

- Two-sided wet cast blocks create unique garden and freestanding vertical walls
- Strong and versatile retaining wall system

Four sizes on one pallet:

- 12, 21, 30 and 42" lengths x 10.5" D x 6" H

Corner/end block:

- 21" W x 10.5" D x 6" H

Belvedere Wall

- Strong and versatile retaining wall system with the look of weathered stone
- Two-sided units create vertical pillars, freestanding walls and outdoor features

Six unique shapes, one pallet system:

- 8" x 9", 12" x 9" and 18" x 9" units in 3 and 6" heights

Matching corner/end, pillar cap and kits:

- 15" W x 9" D x (3" and 6" H) (corner/end) 27" W x 27" D x 2.5" H (pillar cap) 24" W x 24" D x 36" H (pillar kit)

- 58" x 14.5" (fire ring kit)

Refer to actual product samples when making color selection.

sapphire retaining wall



Sapphire's radius bottom eliminates the need for cleaning courses, saving time and hassle.

- Straight face, smooth top
 Partial cores equal less weight
 Efficient to build, rear-lip system
 Cap with 4" Universal, 3", 13" or Chiseled Cap

Rear lip system, 1" setback:

- 17.25" W x 12" D x 6"



Beechwood brown/charcoal/buff



Gray



Sandstone

Santa Fe gray/sandstone/brown



cottage stone retaining wall





- Beveled face creates pleasing garden and low retaining walls, tree rings and planters
- Curved bottom aids fast install
- Cap with mini-cap

Rear lip system, 0.5" setback:

- 12" W x 8.5" D x 4" H



Brown







Gray

Sandstone

Sandstone/Brown




chiseled steps



Chiseled Steps

- The look of handcrafted limestone in two styles;
 - Chiseled one side, smooth top
 - Chiseled three sides, rough top
- 48" W x 18" D x 5.75" H

























chiseled caps Silver Creek **Indiana Limestone** Bluestone **Buff** d. • The look of handcrafted limestone d) Pillar Caps with hewn top and chiseled sides • Chiseled four sides - 25" W x 25" D x 2.25" H • Use for pillars, seat/retaining walls, fire rings and custom outdoor features - 30" W x 30" D x 2.25" H a) Fire Ring CapChiseled outside edge e) Bar Top • Chiseled front/back, smooth ends • 8-piece set - 10" D x 2.25" H • Chiseled three sides, smooth end - 36" W x 48" D x 2.25" H b) Straight Wall Caps f) Octagon Cap • Chiseled two or three sides Chiseled edge - 24" W x 12" D x 2.25" H - 36" W x 6" D x 2.25" H

Refer to actual product samples when making

color selection.

e.

c) Radius Wall Caps

• Chiseled two or three sides - 18.75" W x 12" D x 2.25" H



- Strong, wet cast reproductions of handcrafted slate and travertine originals
- Full radius front, detailed tops

Slate Coping

- Available in colors shown on page 29
 14" W x 14" D x 1.5" H


Travertine Coping

- Available in Ivory or Natural color
 12" W x 24" D x 2" H

Refer to actual product samples when making color selection.









bullnose and coping



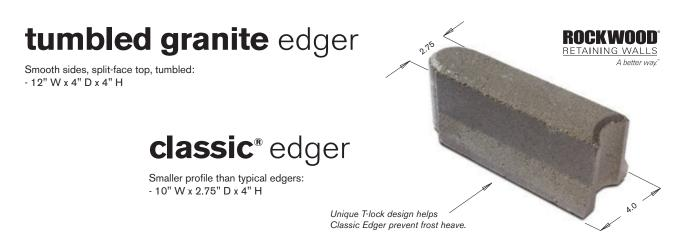





stepping stones















bullet edger

Layed end to end, yearly production of Interlock's bullet edger would stretch over 70 miles in length.

One size (larger than typical edges): - 12.25" W x 4" D x 4" H









necessories





Beechwood brown/charcoal/buff



Bluestone gray/brown/charcoal



Desert sandstone/blush/brown



Santa Fe gray/sandstone/brown

See Necessories on HOMETIME.





www.outdoorlivingkits.com



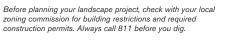


The clean lines and simple profile of the **Contemporary Gas Fireplace Kit** create a backyard centerpiece perfect for homes with sophisticated style. The ventless, stainless steel insert features electronic ignition, glass wind screen and glass bead fire bed.

- Firegear stainless steel gas insert*
- 43,000 max BTU/hr
- Specify natural gas or LP fuel type
- Electronic ignition
- Stainless steel rear access door
- Optional Hearth Kit









The **Compact and Colonial Fireplace Kits** are ideal for smaller backyards and patios. Each kit comes complete with 2.25" thick firebrick, ensuring durability and enhancing the overall appearance.

Popular for their affordability and smaller footprints, these fireplaces will generate warm accolades from family and guests for years to come.

- 2.25" fire brick
- Optional Wood Box Kit available left or right side
- Optional Hearth Kit
- Optional Gas burner/log set*





Gas Burning Option*

- 18" iron log rack
- 2 burner, 52,000/49,000 max BTU's
- Specify natural gas or LP fuel type
- Arizona Weathered Oak ceramic log set

*Not suitable for commercial installations









- 48" D x 12" H (31" interior dia.)
- One-piece, heavy gauge, solid steel insert protects block
- Optional Fire Ring Block Layer add layers to increase height
- Optional Fire Ring Cap chiseled edge, eight-piece, in three colors, 2.25" H
- Optional Swivel Cooking Grate removable, heavy steel construction, ADA compliant
- Optional E-Z Access Spark Screen keep ash and sparks inside and debris out, hinged for easy access
- Optional Cover heavy galvanized steel with or without cooking grate slot

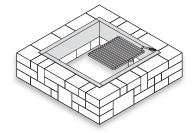




victorian fire pit kit

grand gas fire ring kit

necessories



No matter the locale, there will be cool evenings to enjoy the warmth of a backyard fire. A Necessories Fire Ring adds charm to any backyard design. Because they're built with high-quality Rockwood block and a U.S. Park Service grade steel insert, they will last indefinitely.

Victorian Fire Pit Kit

- Four-piece, heavy gauge, solid steel insert protects block
- Optional Swivel Cooking Grate



Designed for slab, paver or gravel bases, the Grand Gas Fire Ring Kit has both style and convenience. Smokeless and ashless, it's an ideal alternative for properties with open burning restrictions.

Grand Gas Fire Ring Kit*

- Push-button electronic ignition
- 65,000 max BTU/hr
- Specify natural gas or LP fuel type
- Thermo-couple auto shut-off feature
- #304 stainless steel construction
- 50 lbs. lava rock
- Optional Fire Ring Cap (chiseled edge, eight-piece, in three colors, 2.25" H)
- Optional Arizona Weathered Oak Log Set
- Optional nylon fabric cover

*Not suitable for commercial installations







For outdoor living enthusiasts who love cooking and entertaining, the **Grand Island Bar/Grill Series** is a wonderful addition to your home's backyard.

a) Grand Island Bar/Grill with Storage Kit

- Summerset Sizzler 32" grill*
- Stainless steel double doors

b) Grand Island Bar/Grill with Refrigerator Opening Kit

- Summerset Sizzler 32" grill*
- Stainless steel double doors

c) Bar Section 4' Kit

- Adds 4' to Grand Island Bars
- Left or right facing

d) Grill Surround Kit

• For standing grills, 60" opening

e) Corner Return Kit

- Makes L-shaped bar/grill
- f) Grand Island Bar 8' Kit



necessories





Waterfall kits are easy to build and essentially maintenance-free. These above-ground designs are ideal when in-ground ponds and waterfalls are not suitable. Waterfall kits include all plumbing/connections. Catch basin stones not included.

Grand Waterfall Kit


- 1,350 gph mag drive pump
- 48" half-round basin
- 23" stainless steel spillway
- Optional LED light kit

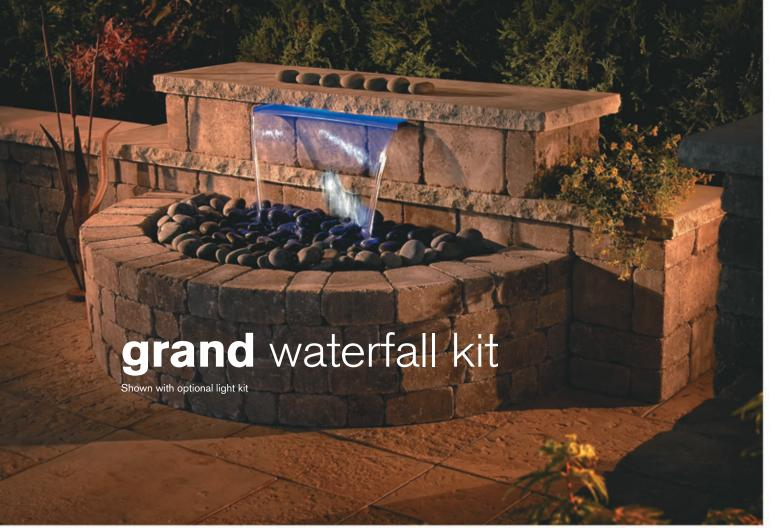
Compact Waterfall Kit

- 850 gph mag drive pump
- 26" square basin
- 11" stainless steel spillway
- Optional LED light kit









necessories





Pillars can be added to **Seat Walls** or built as a freestanding landscape feature, such as a property marker or light base.

a. 20" Pillar Kit

• 2.25" H chiseled cap

b. 20" Pillar with Glass Kit (lights not included)

- Pittsburgh Corning Premiere 8" glass block
- 2.25" H chiseled cap

c. 24" Pillar Kit


• 2.25" H chiseled cap

d. Lakeland Seat Wall Kit

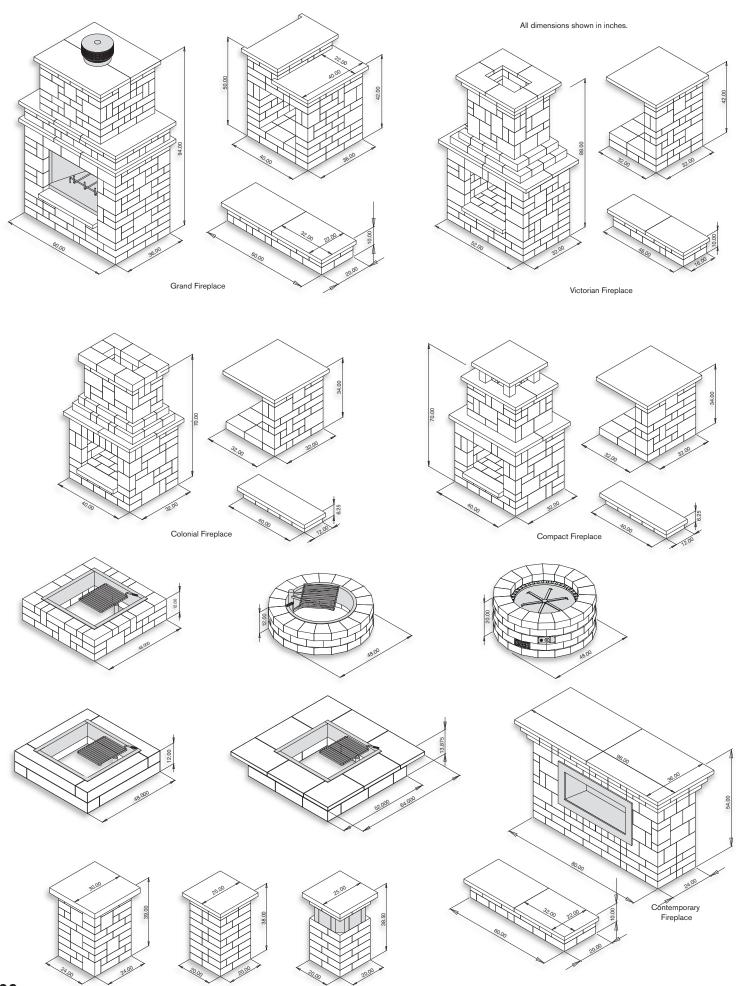
- Creates a 6' straight wall
- Optional chiseled cap

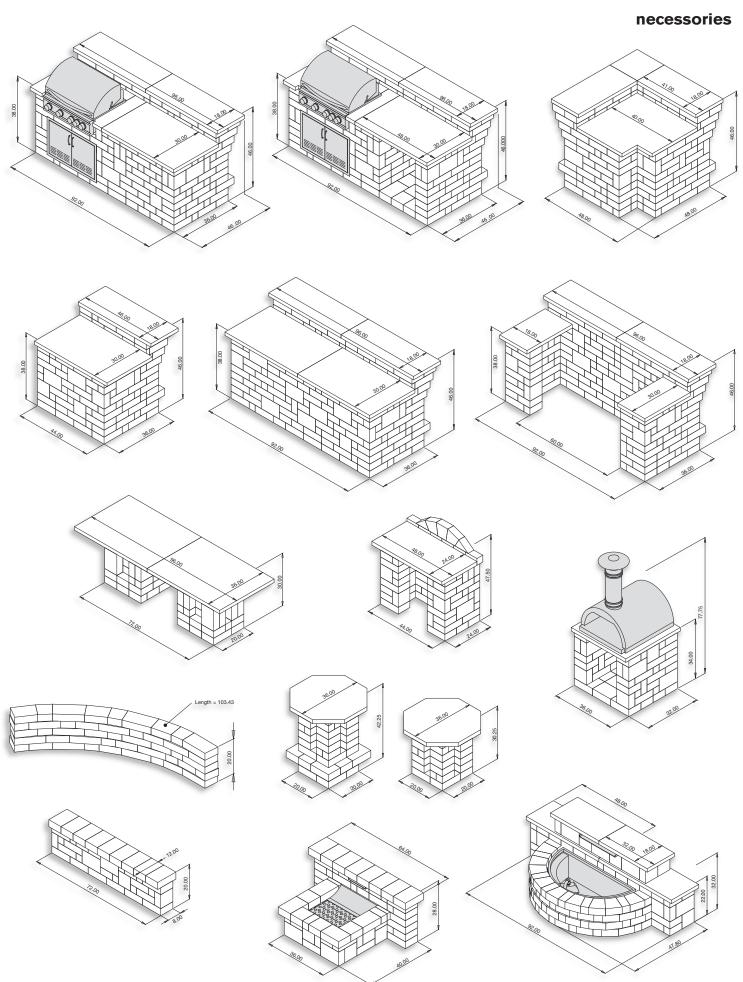
e. Riverland Seat Wall Kit

- Creates an 8' radius wall
- Optional chiseled cap











necessories kitchen kits

are a collection of granite-topped cabinets for backyard baking, grilling, dining and entertaining. Elegant, functional and affordable, these quality components and cabinets are ready to assemble in any configuration you can imagine.

Kitchen cabinet kits with solid granite tops

Granite is an igneous rock formed billions of years ago when magma cooled deep beneath the earth's crust. Nearly as durable as diamond, granite owes its density and hardness to its origins – solidified under extreme pressure deep within the earth. Granite is as durable as it is beautiful; it's not affected by extremes in temperature and under normal conditions, resists etching by knives, household acids and kitchenware.

Besides its beauty, granite is...

- Sanitary when sealed, granite does not harbor bacteria
- Highly resistant to burning or charring from hot pans, appliances, utensils etc.
- 100% natural and non-toxic
- Easily cleaned







Black Pearl granite



Viscon White granite





Premium grills, ovens and kitchen components

The Kitchen features Summerset Professional Grills and stainless steel components. Their commitment to quality is reflected in the craftsmanship of their products that are backed by the strongest warranty in the industry.

Made with crazy-good stainless steel

The Kitchen grills and cabinet components are subject to constant use, and the damaging effects of time and Mother Nature. For these reasons, Kitchen grills and components use high-grade stainless steel for reliability and durability. These professional series grills are designed and built with performance, ease of use and total customer satisfaction in mind. With proper care and maintenance, they can last indefinitely.

The real strength comes from #443 stainless steel. Grade #443 stainless steel is an alloy high in titanium and chromium (making it magnetic), yet very low in carbon. High quality stainless steel was formally perceived as non-magnetic, but since the origin of #443 that is no longer true. Compared to other grades of stainless steel, #443 expands less when heated - meaning less stress, warping and corrosion - making it the choice for use throughout the Summerset Professional Grill Series.

Grade #304 is one of the most widely used grades of stainless steel. Its durability and beauty make it the preferred grade in the market. #304 is a non-magnetic alloy high in chromium and nickel with some carbon. It is used in the drawers, doors and sinks, along with the cooking grids and racks, because it will last like no other.

There are stainless steels you won't find in any of our products

Grades #201 and #202 stainless steel are comprised of nickel with magnesium or nitrogen. These alloys were created to reduce costs; they are not magnetic, nor stand up to the elements as well as grades #304 or #443. Commonly used in grills and appliances of lesser quality, #201 and #202 are more likely to experience corrosion when subject to high temperatures.

Backed by some serious warranties

Grills: Limited lifetime warranty on construction and manufacturer defects. Limited lifetime warranty on frame and housing. Limited lifetime warranty on cooking grates, burners and valves. One year warranty on all other parts, components, and electrical.

Components: Limited lifetime warranty on construction, workmanship and materials for all stainless steel components, including doors, drawers, ice chests, beverage centers, sinks and grill liners.

Granite/Concrete: All Kitchen cabinets come with a limited lifetime warranty on the granite and concrete against material defect.

Note: Summerset warranty does not cover commercial or rental applications. It does not cover discoloration, surface rust, corrosion, or oxidation, which may occur due to harsh environments, chemicals or overheating. Warranty does not cover damage resulting from improper installation, abuse, alterations, misuse, or improper care. All warranties are subject to manufacturer review. Warranty covers replacement parts only. It does not cover labor or labor related charges. Registration form for appliances must be submitted within 30 days of purchase date to validate the above warranty. For complete warranties, visit us online at www.outdoorlivingkits.com

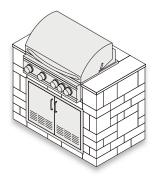


- 15,000 Btu/hr infrared back burner
- · 8mm cooking grates won't warp or rust
- Easy-clean briquette system for even heat



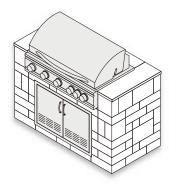


- Easy-glide stainless steel drawers and magnetic-close doors
- Polished handles



32" Sizzler Grill Cabinet*

- 48" W x 28" D x 37" H
- 4 main burners
- 795 sq. in. cooking surface
- Pro Sizzler option



40" Sizzler Grill Cabinet*

- 56" W x 28" D x 37" H
- 5 main burners
- 985 sq. in. cooking surface
- Pro Sizzler option

Summerset Sizzler Grills (standard)

- #443 stainless steel construction
- Push-to-turn knob ignition
- 3" temp guage
- 12,000 BTU #304 stainless steel burners
- 15,000 BTU infrared back burner
- Natural gas or propane fuel
- Double-lined hood for optimal airflow
- 8mm cooking grates won't warp or rust
- Easy-clean briquette sys. for even heat
- 30" double stainless doors
- · Choice of granite/cabinet colors

Pro Sizzler Grills (upgrade)*

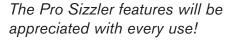
- + Exterior LED lights
- + 14,000 BTU cast burners
- + Heat zone separators
- + Interior cooking lights
- * Requires 120 volt electrical

Deluxe Rotisserie (optional)

- #304 stainless steel
- Heavy-duty motor, 25 lb. capacity

*Not suitable for commercial installations.







necessories - the kitchen

This beautiful stand-alone wood-fired outdoor oven is sure to be enjoyed for its ease of use and ability to bake delicious entrees, breads, desserts and pizzas in minutes.

Wood-fired Pizza Oven

- 32" W x 30" D x 40" H
- 24" x 24" cooking surface
- Handcrafted in Sicily
- #304 stainless steel construction
- Reinforced, stainless steel chimney pipe
- · Stainless steel wood caddy
- · Stainless steel door
- Thermometer
- Color: Hammered copper

Woodbox/Stand Kit

- 4.75 cu. ft. of storage (16" W x 16" D x 32" H opening)
- · Choice of granite/cabinet colors
- * See page 102 for current style



Oven Toolkit Set


These Italian made cooking tools for wood-fired ovens will be appreciated for their ease of use and lasting quality. Each handle features a loop for hanging.

- Large rounded peel has a 11.5 x 12" head and a 45" reach
- Small, 7" dia. peel has stainless handle, stay-cool plastic grip with unique sliding handle feature
- 6.5 x 2" W oven brush has brass bristles, aluminum handle with a 43" reach





Scan this QR code to learn about wood-fired cooking, oven use and care.



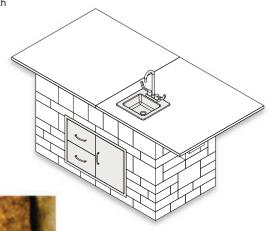
necessories - the kitchen



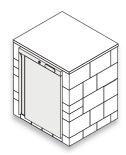
The Island Cabinet Kit is the centerpiece of your outdoor kitchen. Large enough to seat six adults, with over 28 sq. ft. of surface for prep, dining and enter-

- Two easy-glide stainless steel drawers and magnetic-close door
- Choice of granite and cabinet color

- Drop in Sink (optional)
 15" L x 15" W x 6" D basin stainless sink
- Double handle valve stainless faucet
- Stopper/strainer








Refrigerator Cabinet Kit

- 24" W x 24" D x 36" H opening
- Choice of granite and cabinet color

- Refrigerator (optional)
 UL Certified for outdoor use
- #304 stainless steel construction
- 5.5 cu. ft. capacity
- Reversible door with lock and key
- Digital temperature display

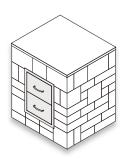


Side Burner Cabinet Kit

Combine the comfort of an indoor kitchen range with all the benefits of being outside. Specially designed for performance and function, Summerset's double side burner is the perfect addition to your outdoor kitchen.

- #304 stainless steel construction
- Push-to-turn knob ignition
- Two easy-glide stainless steel drawers
- 24,000 Btu/hr solid brass burners
- 19.5" x 10.5" cooking surface
- Choice of granite and cabinet color





Two Drawer Cabinet Kit

- Easy-glide stainless steel drawers
- Fully enclosed stainless steel outside
- Choice of granite and cabinet color







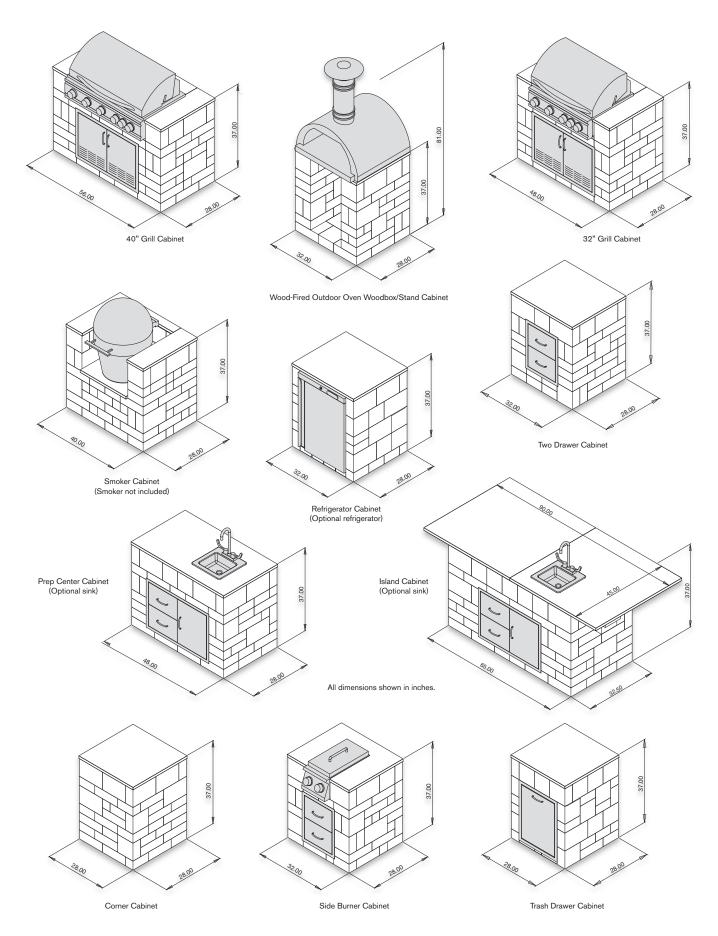


necessories - the kitchen





necessories - the kitchen



welcome to the backyard...



Corporate Office:

7200 North Broadway Rochester, MN 55906 (507) 288-8850 (507) 288-3810 (fax)

W6558 Hwy 33 Juneau, WI 53039 (920) 386-3333

N14665 Dickerson Ave. Thorp, WI 54771 (715) 669-5552

3535 Bluff Drive Jordan, MN 55352 (952) 492-3636

www.rochestercp.com

© Copyright 2019, Rochester Concrete Products. All Rights Reserved. All trademarks and registered trademarks are the property of their respective owners. Rockwood Retaining Walls products are made worldwide under license from Rockwood Retaining Walls, Inc. US and international patents issued and pending. The information presented here has been prepared for the benefit of customers interested in Rochester Concrete Products, it was reviewed carefully prior to publication. Rochester Concrete Products assumes no liability for its accuracy or completeness. Final determination of the suitability of any information or material for the use contemplated, or for its manner of use, is the sole responsibility of the user. 119

The 2019 Hardscapes Color Selector and Specifications Guide is available online.







